Service-Learning FAQ for Students

Things to know before you start your service-learning project	1
What is a community partner?	
Who is a supervisor?	
Who is a mentor?	1
What is a service-learning project?	1
Where do I go to start a project?	1
Ways to create a service-learning project	5
Creating a project from an existing proposal	5
If you know an existing proposal you want to apply for	5
If the community partner has an already existing proposal	
Creating a non-existing project and linking it to a community partner	7
• If the community partner already exists in the system	7
If the community partner doesn't exists in the system	
After Submitting your Service-Learning Project	8
Complete your pre survey	8
Fulfill your service-learning requirement	8
Supervisor evaluation	
Mentor completion	8
Complete your post survey	8

Things to know before you start your Service-Learning project

What is a community partner?

The organization where you are doing your service-learning

Who is a supervisor?

The person at the organization where you are doing your service-learning who is responsible to provide you with a meaningful opportunity and verify your service hours with the Center for Service-Learning.

Who is a mentor?

A mentor is a UW-Eau Claire faculty or academic staff member that you choose who is responsible for conducting a reflection activity with you and verifying the completion of your service-learning hours with the Center for Service-Learning.

What is a service-learning project?

A service-learning project is an opportunity to serve your community in a meaningful way. Projects are intended to benefit those served and make an impact on the community. Students also learn about the organization they serve, why the organizations exists and how they serve the community by the services they provide.

Service-learning projects must be in increments of 15 hours with two different organizations or 30 hours with one organization. The full service-learning requirement is 30 hours.

Where do I go to start a project?

This links directs you to the application. Sign in with your UWEC username and password.

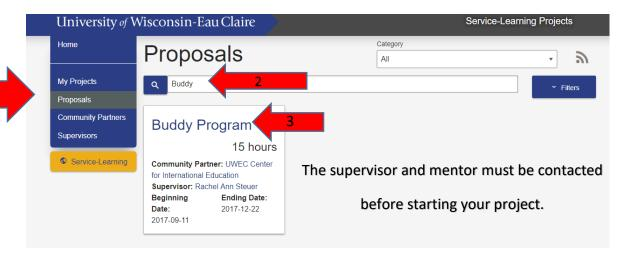
https://servicelearning.apps.uwec.edu/

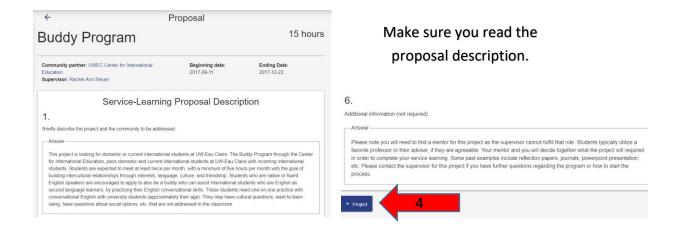
Ways to create a service-learning project

Creating a project from an existing proposal


Note: Clicking on the "Home" tab and "Proposals" tab lets you see all project proposals available. In case you don't have an existing proposal or community partner in mind, you can take a look at all projects available and apply for one that interests you.

If you know an existing proposal you want to apply for

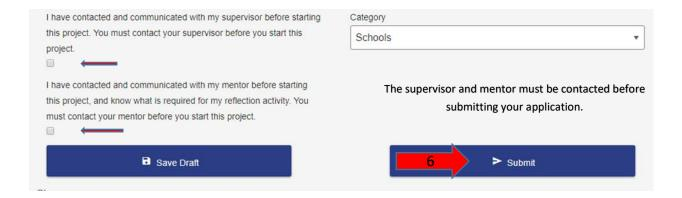




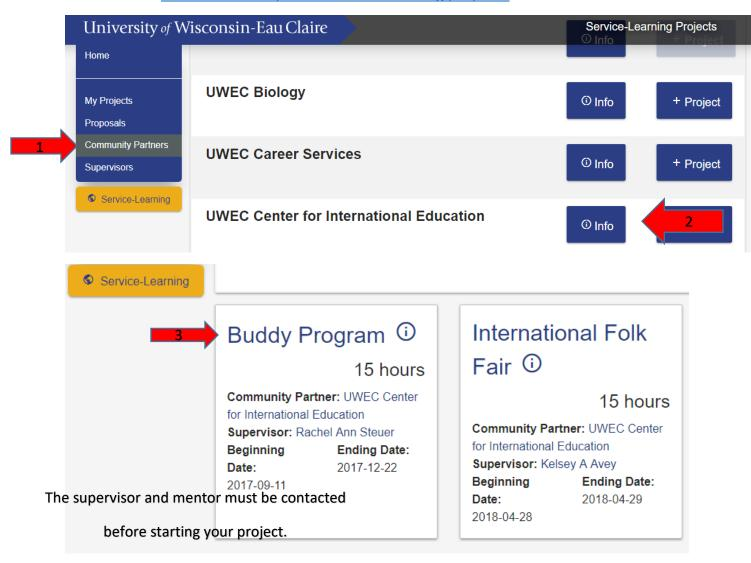
1

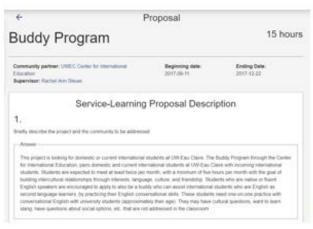


	New Project
Title	 15 hours
Buddy Program	○ 30 hours
Begining date	End date
09/11/2017	12/22/2017
Student UWEC Username	
adegokat2788 AutoFilled	
Community partner	Supervisor
UWEC Center for International Education	Rachel Ann Steuer AutoFilled The state of
Mentor UWEC Username (Example, your username is A mentor is a UW-Eau Claire faculty or academi	s adegokat2788) No @uwec.edu ic staff member responsible for conducting a reflection activity and verifying the
	ic staff member responsible for conducting a reflection activity and verifying the



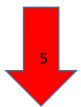
If the Community Partner has an existing proposal





Make sure you read the proposal Description





←	New Project
Buddy Program	15 hours 30 hours
egining date 09/11/2017	End date 12/22/2017
tudent UWEC Username adegokat2788 AutoFilled	
ommunity partner UWEC Center for International Education	Supervisor Rachel Ann Steuer AutoFilled
mentor is a UW-Eau Claire faculty or academic sta impletion of your service-learning hours with the C -Service-Learning Project Description————————————————————————————————————	aff member responsible for conducting a reflection activity and verifying the center for Service-Learning.
1. Briefly describe the project and the community need you intend to address. Consider these	Complete Description answers
prompts to answer the question: What will you do to meet the need? What issues related to the identified need will you explore or have you already explored (i.e., learning why there is a need, how the need is being met by the organization, or using your skills to suggest better ways to meet the need).	

I have contacted and communicated with my supervisor before starting this project. You must contact your supervisor before you start this project.	Category Schools ▼
I have contacted and communicated with my mentor before starting this project, and know what is required for my reflection activity. You must contact your mentor before you start this project.	The supervisor and mentor must be contacted before submitting your application.
■ Save Draft	Submit

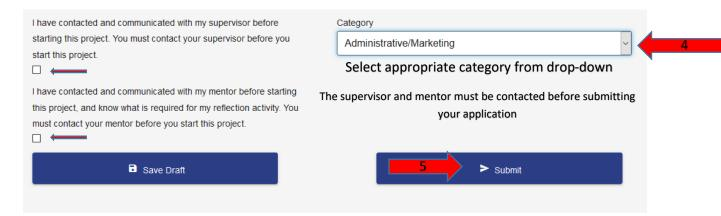
1

<u>Creating a non-existing project and linking it to a community partner</u> If the community partner already exists in the system

	University of Wisconsin-Eau Claire		Service-Learning Projects
	Home	UWEC Biology	① Info + Project
	My Projects		
	Proposals	UWEC Career Services	
_	Community Partners		① Info
	Supervisors	ors Programme Transfer of the Control of the Contro	
	Service-Learning	UWEC Center for International Education	① Info + Project
		The surrenties	and menter must be centested

Step 2 is to search for your community partner The supervisor and mentor must be contacted

before starting your project. University of Wisconsin-Eau Claire Service-Learning Projects Home **New Project** Pick the desired hours for your My Projects O 30 hours Insert title of your project Proposals project End date **Community Partners** Insert beginning date of your project Insert end date of your project Supervisors Student UWEC Username Service-Learning Auto Filled adegokat2788 Community partner Supervisor Select supervisor from drop down UWEC Center for International Education Auto Filled Mentor UWEC Username (Example, your username is adegokat2788) No @uwec.edu A mentor is a UW-Eau Claire faculty or academic staff member responsible for conducting a reflection activity and verifying the completion of your service-learning hours with the Center for Service-Learning. Service-Learning Project Description **Complete Description answers** Briefly describe the project and the community need you intend to address. Consider these prompts to answer the question: What will you do to meet the need? What issues related to the identified need will you explore or have you already explored (i.e., learning why there is a need, how the need is being met by the organization, or using your skills to suggest better ways to



If the community partner doesn't exist in the system

please contact the Center for Service-Learning and provide them with the following information:

- Name of Organization
 - Website
 - Address
 - o Phone #
- Name of Project Supervisor
 - Email of Project Supervisor

After Submitting your Service-Learning Project





Completing your pre survey moves your service-learning project to the admin approval stage. Your project will then be approved by the Service-Learning coordinator, your supervisor and your mentor. You will be email prompted when these actions occur.

<u>Fulfill your Service-Learning Requirement:</u> Once your service-learning project has been approved, your service-learning project can begin. You will be email prompted when this action occurs.

<u>Supervisor Evaluation:</u> After fulfilling your service-learning project, your supervisor logs into the online app to evaluate your service-Learning.

<u>Mentor Completion:</u> Your mentor completes your project in our online app by first reviewing your supervisor's evaluation and assessing what you learned through your reflection activity.

<u>Complete your Post Survey:</u>

Complete Post Survey

After completing your post survey, the Service-Learning coordinator will export your records to the Registrar's office to affect your degree audit.